Implementing SPDK DAOS bdev module

A [C Server] # server] # more | # me | #

A journey by DenisB narrated by Denis Nuja

1 4 | 🔍 Marias | 🚍 has

C head






Why

At the moment DAOS provides just a few connectivity options:

- Direct Key/Value and Array APIs highly app specific.
- Direct DFS API (partially POSIX complaint) also app level.
- DFuse (mounting like a volume) system wide, but with it's own limitations.

What if my application works only with block devices? NVMeOF client is already built in into many platforms.



Why

Implementing SPDK bdev module allows to benefit from:

- NVMe-oF target
- iSCSI target
- vhost server
- NVMe-oF multipath
- BDEVs stacking (raid, lvols ...)
- Dev and perf tooling
- Existing unit tests (who likes to write new ones !)
- Probably almost every upcoming features and improvements



SPDK has great documentation and a wide range of existing bdev implementations.

The idea was to grab **malloc** or **aio** bdev sources and replace **open/read/write** functions with DAOS API and see what's going to happen.



SPDK has great documentation and a wide range of existing bdev implementations.

The idea was to grab **malloc** or **aio** bdev sources and replace **open/read/write** functions with DAOS API and see what's going to happen.

... it's actually worked !



SPDK bdev's bare minimum operation list:

switch (bdev_io->type) { // Block IO case SPDK_BDEV_IO_TYPE_READ: case SPDK_BDEV_IO_TYPE_WRITE: // ... case SPDK_BDEV_IO_TYPE_RESET: case SPDK_BDEV_IO_TYPE_FLUSH: case SPDK_BDEV_IO_TYPE_UNMAP: // DAOS supports punching holes

```
// Wait until in-flight requests are done
// NOOP (DAOS persistent on write)
```




SPDK_BDEV_IO_TYPE_RESET - the (and probably could not be).


Current implementation just waits until all in-flight IO requests are completed. Rest of the command handlers fit naturally in SPDK bdev model.

CROIT RETHINKING STORAGE

SPDK_BDEV_IO_TYPE_RESET - there is no reset functionality in DAOS client



How **DAOS Array API vs DFS API, which one to use ?:**





DAOS Array API vs DFS API, which one to use ?

- The APIs are pretty similar
- Both support batch read and write
- Both provides async mode with DAOS event queue
- DFS API uses Array API underneath, should not be any performance penalties
- DFS API has a slight operational advantage one could mount DAOS container with **dfuse** and copy the backing file to some other storage.



DAOS Array API vs DFS API, which one to use ?

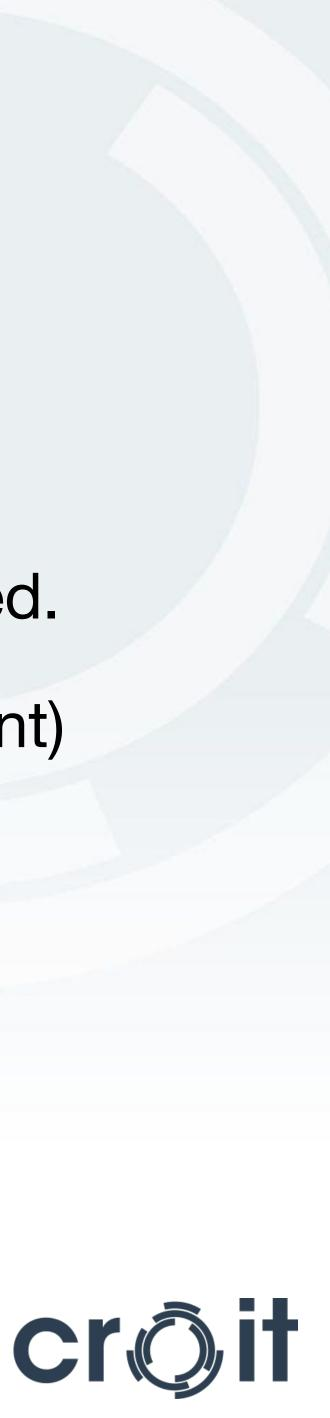
- The APIs are pretty similar
- Both support batch read and write
- Both provides async mode with DAOS event queue
- DFS API uses Array API underneath, should not be any performance penalties
- DFS API has a slight operational advantage one could mount DAOS container with **dfuse** and copy the backing file to some other storage.
- The winner is DFS API as it looks familiar to POSIX API.

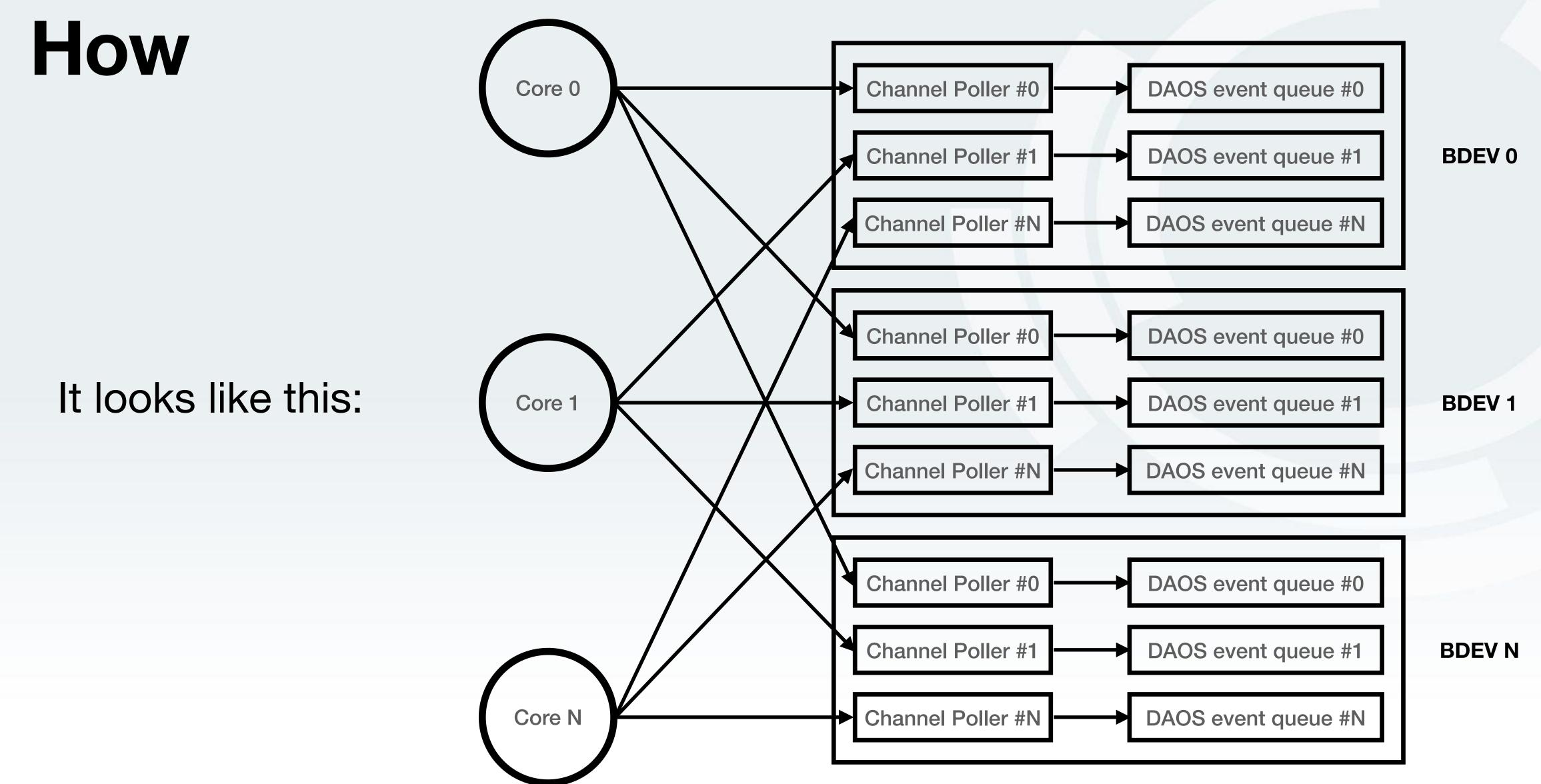


Initial version event handling approach

Every device's channel has its own poller with DAOS event queue attached.

This approach allows almost linear performance scaling (up to certain point) with increasing number of cores allocated to the target.

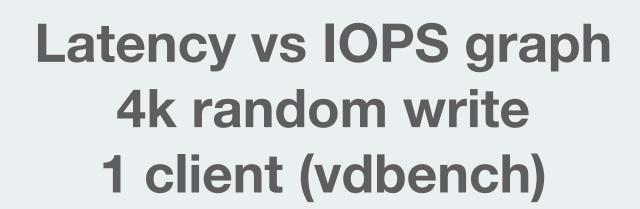




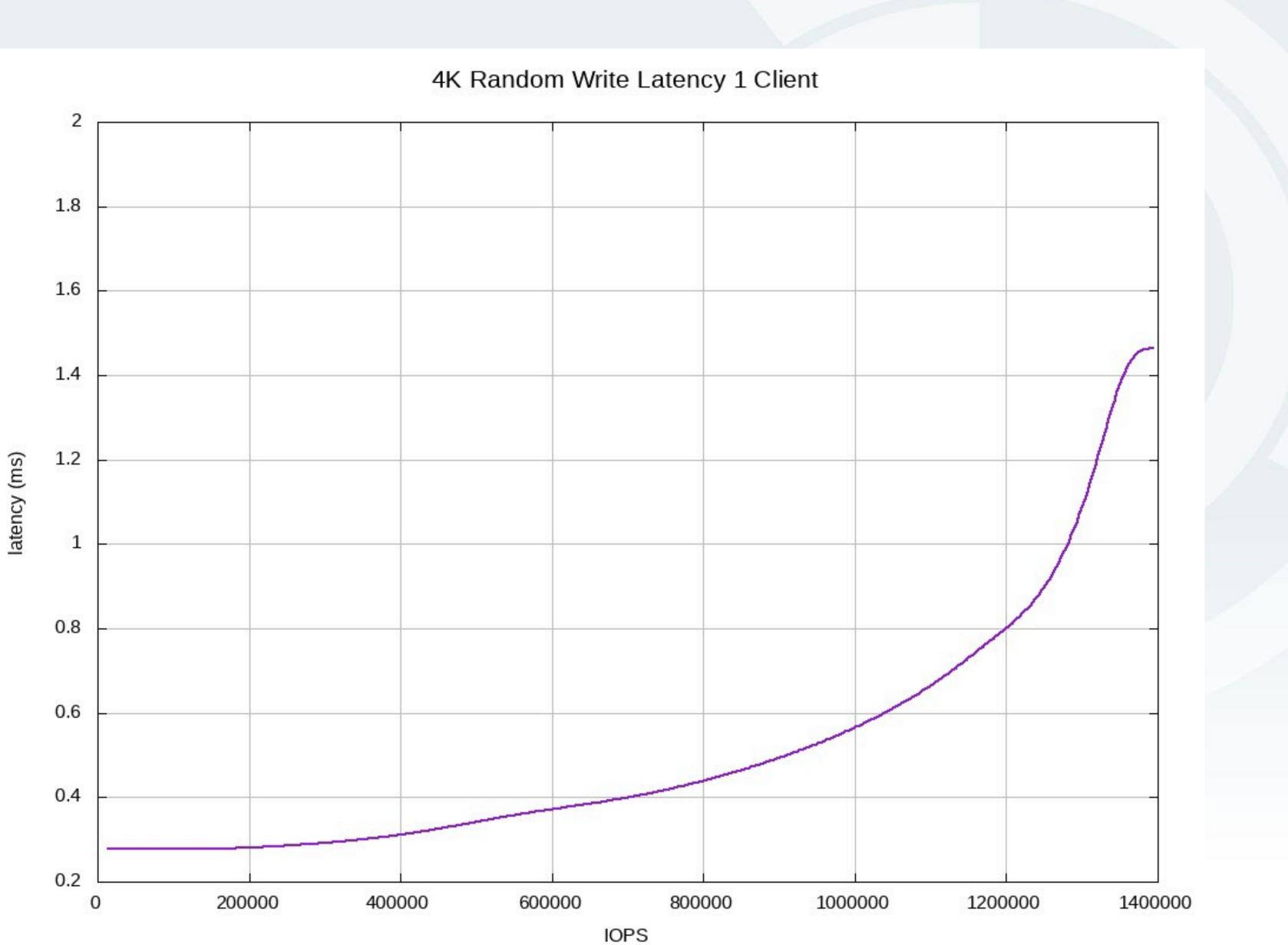
CROIT RETHINKING STORAGE

crØit





nonRDMA Ethernet TCP on DAOS cluster and client







Pitfalls along the way

affected multithreaded performance (but not multiprocess one).

the issue and increasing the multithreaded performance.

More details: <u>https://daosio.atlassian.net/browse/DAOS-11230</u>

- Prior DAOS v2.2 there wasn't per thread pool/cont cache which significantly
- With v2.2 release cache and more granular locking were introduced resolving



Pitfalls along the way

MxN problem: M devices create N chatter the number of DAOS event queue:

- fabric provider specific and limited
- does not scale after certain limit

For instance, for TCP provider the lim 32 cores enabled.

MxN problem: M devices create N channels/event queue each. As turned out,

For instance, for TCP provider the limit is 256 queues, which means 8 bdev with



Pitfalls along the way

Over provisioning: there's no way to reserve space inside the DAOS container. This might create an issue when someone creates more bdevs than there are free space and the error would happened on the writes.




Next iteration

Fixed pool of DAOS event queues and possible the fixed number of poller across all DAOS bdevs to distribute load evenly.

Better recovery procedure on errors: in the current version the module treats most of the errors as recoverable, which might not be always the case and proper self shutdown is preferable.

Various QoL improvements.



Acknowledgement

silly questions, suggestion and review.

DAOS team, in particularly, Johann Lombardi and Mohamad Chaarawi for helping with never ending stream of questions!

CROIT RETHINKING STORAGE

SPDK community in Slack, especially James Harris for patiently answering all



How are actually use it in the Croit Platform

cr@it					Create NVMe
		📚 Groups 1 🛛 🔜 Block devices	2 O Logical V	Volumes 3	Description new-bdev
Q Quick search	жк	EDIT CREATE	i SPDK INFO	DELETE	Group daos
Status Servers		Description	Туре	Group	Type DAOS
Config	Į,	simple-bdev	DAOS	daos	Dataset
Gateways	Ø	lvol-bdev	DAOS	daos	Cluster: daos Poo
DAOS	*				^{Size} 1 TiB
Compute					Blocksize 4096
					Limit IOPS
					Option Limit IOPS
					1000 10000
					+ ADD OPTION
					Logical Volume Store Whether the devi
					SAVE
Health	-				
Settings	ήļģ				
Logout	[→				

reate NVMe-oF block device								
Description new-bdev								
Group daos								
Type DAOS								
_{Dataset} Cluster: daos Pool: benchmark Dataset: benchmark-replicated								
Size 1 TiB								
Blocksize 4096								
imit IOPS								
Option Limit IOPS								
ops 10000								
+ ADD OPTION								
Logical Volume Store Whether the device should be used as a logical volume store, or a simple bdev.								
SAVE								

CROIT RETHINKING STORAGE

cr@it		Scoups 1 Block devices 2 Logical Volumes 3		SPDK info		
	:::	EDIT RESIZE	i SPDK INFO	5 "aliases": [6 "4670d701-ba76-4134-b5ee-6d6a20aef681/416b234a-6f0d-4114-919a-3e906c3c40dd" 7],		
5		Description	Group	8 "product_name": "Logical Volume", 9 "block_size": 4096,		
	ų	Ivol2	daos	10 "num_blocks": 52428800, 11 "uuid": "613319c4-7994-4de5-b7fe-e5e5fa02b788",		
ays	Ø	Ivol1	daos	12 "assigned_rate_limits": { 13 "nw_ios_per_sec": 0,		
	*>	Ivol3	daos	14 "rw_mbytes_per_sec": 0, 15 "r_mbytes_per_sec": 0, 16 "w_mbytes_per_sec": 0		
th				<pre>19 "zoned": false, "supported_io_types": { "read": true, "write": true, "write": true, "unmap": true, "unmap": false, "reset": true, "compare_and_write": false, "compare_and_write": false, "norme_admin": false, "norme_admin": false, "norme_io": false }, "driver_specific": { "lvol_store_uuid": "410097ef-bbfc-4483-b79b-02463cfa6e9f", "base_bdev": "4670d701-ba76-4134-b5ee-6d6a20aef681", "thin_provision": false, "snapshot": false, "clone": false }] // * * * * * * * * * * * * * * * *</pre>		
n gs						
49 6 4	TO					

crØit



Thank you for your attention!

www.croit.io contact@croit.io

